PHILATELIC SEXHIBITOR

The Journal of the American Association of Philatelic Exhibitors





EST · 1940



Alfred H. Caspary



Franklin D. Roosevelt



Alfred F. Lichtenstein

after

Introducing the **"Bedford" Collection** Part I: United States and Canada



To be offered April 2021

45 Rockefeller Plaza 630 Fifth Avenue · Suite 2607 New York, New York · 10111 www.hrharmer.com +1 (929) 436-2800 info@hrharmer.com

PHILATELIC OF CONTRACT OF CONT

The Journal of the American Association of Philatelic Exhibitors www.AAPE.org

Table of Contents

AAPE Contacts	2
From Your President by Mike Ley	4
Outside the Frame by Martin Kent Miller	8
Society News	15
AAPEs of the Month	16
The Youth Report by Vesma Grinfelds	17
The Fly	18
Questions & Answers by Patricia Stilwell Walker	20
Secretary's Report by Kenneth Nilsestuen	46
CANEJ Report by Elizabeth Hisey	47
Advertising & Production	48
Index of Advertisers	

Features

Rethinking Thematic Exhibits
by David Piercey, FRPSC26
On Working to Assemble A Better First Day Cover
Exhibit by Kathy Johnson32
Exhibiting Picture Postcards by Dawn R. Hamman35
Challenges of First Day Cover Exhibiting & Judging

Martin Kent Miller, Editor 1361 W. Wade Hampton Blvd, Suite F - #102 Greer, SC 29650-1146 Ø (864) 322-6847 ⊠ exhibitor@philatelicpress.com

> Rick Gibson, Advertising Manager ⊠ smokeynav@comcast.net

The Philatelic Exhibitor (ISSN 0892-032X) is published in the first month of each calendar quarter (January, April, July and October) by the American Association of Philatelic Exhibitors, 1000 Kingswood Drive, Akron, OH 44313. Membership in the United States \$25; all others \$35. Single copy \$4. Periodical postage paid at Lawrence, KS, and at additional entry offices. Printed in USA.

Manuscripts, publications for review, and letters to the editor should be sent to the editor at the address above. Email is preferred for quickest response. All materials submitted are subject to editing for content, length and suitability for publication.

Copyright ©2021, American Association of Philatelic Exhibitors. All rights reserved.

Opinions expressed by authors are their own and do not necessarily reflect those of the American Association of Philatelic Exhibitors, its officers, directors or staff. Requests to reprint material appearing in The Philatelic Exhibitor should be directed to the editor at the address above.

Correspondence concerning business affairs of the Association, including membership and changes in address, should be addressed to the Secretary, 1000 Kingswood Drive, Akron, OH 44313 - email: nilsestuen@sbcglobal.net.

Postmaster: Send address changes to Secretary, 1000 Kingswood Drive, Akron, OH 44313 - email: nilsestuen@ sbcglobal.net.

The American Association of Philatelic Exhibitors Founded 1986

President Mike Ley

330 Sonja Drive Doniphan, NE 68832 ⊠ giscougar@aol.com

Vice President

Kathy Johnson 10 Obediah Drive Galena, IL 61036 ⊠ kjj5217@gmail.com

Secretary

Ken Nilsestuen 1000 Kingswood Drive Akron, OH 44313-5921 ⊠ nilsestuen@sbcglobal.net

Treasurer Steve McGill

10309 Brookhollow Circle Highlands Ranch, CO 80129 ⊠ giscougar@aol.com

Immediate Past President Patricia Walker

8403 Abingdon Court University Park, FL 34201 ⊠ psw789@comcast.net

Directors

Mark Loomis (to 2024) Bill Schultz (to 2024) Rick Gibson (to 2022) Mark Schwartz (to 2022)

Society Attorney Robert Zeigler

⊠ rzeigler@zcklaw.com

Committee of Past Presidents

Randy L. Neil, Steve Schumann, Peter O. McCann, Charles Verge, Tim Bartshe, John M. Hotchner, Patricia Stilwell Walker



American Association of Philatelic Exhibitors Contacts

Administration

Director of AAPE Open Forum Meetings Mark Schwartz

⊠ mark.schwartzl@verizon.net 2020 Walnut Street, #32C Philadelphia, PA 19103

Membership Inquiries & Address Changes Ken Nilsestuen

⊠ nilsestuen@sbcglobal.net 1000 Kingswood Drive Akron, OH 44313-5921

One Frame Team Competition Chairman Sandeep Jaswal Si722@aol.com

Press Releases & Publicity

Dawn Hamman

⊠ dawnthephilatelist@gmail.com 21042 Anclote Court Venice FL 34293

Webmaster Larry Fillion

⋈ webmaster@aape.org
130 Arlington Street
Acton, MA 01720

Awards

AAPE Awards Coordinator Joan Harmer

⊠ joan@harrmersinternational.com 1325 Echo Hill Path Yorktown Heights, NY 10598

Awards Director/Canada Shirley Griff

⊠ shirley@griffrealestate.com 25 South St. South Port Robinson, ON LOS 1K0 Canada

Diamond and Ruby Awards Ron Lesher

⊠ revenuer@atlanticbb.net P.O. Box 1663 Eastern, MD 21601

Critique Services

Director of Exhibitors Critique Service Jay Stotts

Stottsjd@swbell.net PO Box 690042 Houston, TX 77269-0042

Critique Service For Title And Synopsis Pages Jim Hering

⊠ rosehering@roadrunner.com

Mentoring

Mentor Center Manager Bill Schultz

⊠ bill@patriciaschultz.com 235 Chatham Way West Chester, PA 19380

The Philatelic Exhibitor

Advertising Manager Rick Gibson

⊠ smokeynav@comcast.net

Letters to the Editor & Manuscripts Martin Kent Miller

⊠ exhibitor@philatelicpress.com

1361 W. Wade Hampton Blvd Suite F - 102 Greer, SC 29650-1361

Youth

AAPE Youth Championship Director Vesma Grinfelds

⊠ vesmag@gmail.com 3800 21st St. San Francisco, CA 94114



AAPE Mentoring Services

The American Association of Philatelic Exhibitors offers exhibit mentoring services under the leadership of Bill Schultz, an AAPE director and accredited chief judge. This service is free of charge to members and is especially helpful for those who have never exhibited. Mentoring services are ideal for those newer exhibitors not yet ready for the Association's critique service.

With Bill's guidance, participants explore their expectations for exhibiting and discuss the directions they are considering. The service can also be used to ask exhibiting questions. Program participants are occasionally placed in contact with other experienced, successful exhibitors who can offer specific exhibit assistance. The mentoring service is not designed to replace the valuable critique or title page/ synopsis services already being offered by the AAPE. For more information, please contact Bill Schultz at bill@patriciaschultz.com.

In philately you can discover something new every day... www.cg-collectors-world.com



CONSIGN OR SELL NOW!

All benefits at a glance

- Non-binding and confidential consultations from our experts, free valuation
- ✓ Fast and reliable handling
- Excellent consignment conditions, free of any additional costs ('flat fee all-inclusive')
- ✓ Send us your material free of charge as a parcel with DHL or Fedex
- ✓ For larger consignments we organize a free pick-up service at your home
- Very strong international client network (over 179,000 potential clients worldwide)

Direct sale for cash or consignment to our auctions –

THE CHOICE IS YOURS



GET IN TOUCH WITH US! +49-7142-789 400 | info@auktionen-gaertner.de

Our auctions – YOUR CHANCE!

51st AUCTION 18 - 22 OCTOBER 2021

WE ARE ALWAYS LOOKING FOR...

stamps, covers, philately, postal history, postal stationeries, picture postcards, numismatics, coins, medals, banknotes, estates, collectibles



50th AUCTION The after-sale has started – all unsold lots are available until 9 August 2021!

ANY FURTHER QUESTIONS? Please contact us, and we will be pleased to assist you.

Auktionshaus Christoph Gärtner GmbH & Co. KG Steinbeisstr. 6+8 / 74321 Bietigheim-Bissingen, Germany / Tel. +49-(0)7142-789400 Fax. +49-(0)7142-789410 / info@auktionen-gaertner.de / www.auktionen-gaertner.de C.G.

From Your President by Mike Ley




An Historic Issue

This is an historic issue of *The Philatelic Exhibitor*. We have a new editor! This does not happen to us very often. Our organization was founded in 1986 by John Hotchner and Randy Neil. John was our first editor in 1986 and continued through the winter issue of 2010. Randy became our editor beginning with the spring issue of 2010, and color was introduced. He had recently been thinking about stepping down as TPE editor, even though he cares deeply about AAPE and TPE. He is not totally retiring, as he will continue to write a column for us and will still be editing the large quarterly Kelleher publication. He felt this was a good time to act because he is enthusiastic about our new editor, Martin Kent Miller.

Martin is very experienced and qualified to be our editor. Many of you are already familiar with his work as former editor of *The American Philatelist* or his current work as editor of *The United States Specialist* for the United States Stamp Society, *First Days* for the American First Day Cover Society, and *The Pennsylvania Postal Historian* for the Pennsylvania Postal History Society. He has been a collector since childhood and the hobby is strong in his home as his wife Jennifer is executive director of the American Topical Association.

Martin is now contemplating his first exhibit and may soon become "one of us." He did an undergrad thesis on politics in art. Several years ago, he started collecting Bohemia and Moravia (WWII Czechoslovakia under German occupation) to have something he could afford to complete. The natural progression is to combine those two strong interests into an exhibit - "Politics in Philately: Nazi Propaganda Expressed Through Bohemia & Moravia." He managed to find some new items for this project at the Great American Stamp Show in August.

Prior to GASS, Minnesota Stamp Expo and WESTPEX were held. Minnesota Stamp Expo was the first in-person WSP show held since Gar-



field-Perry in March 2020. I was fortunate enough to make it to Minnesota. Everybody had big smiles on their faces as they were able to look at material at dealer tables and view exhibits in actual frames. Visiting and socializing with old friends again and meeting new people were equally enjoyable.

AAPE held its first in-person board meeting in two years at GASS. At our Saturday open forum, I was able to present Tony Dewey with a Sapphire Award for exhibiting any multiframe exhibit in twenty different WSP shows in a ten-year period. He becomes the eighth person to achieve this feat. He actually qualified for the Sapphire at the end of 2019, but there had been no opportunity to present it to him in person

Kelleher's World Renowned Public Auctions Since 1885 . Online Auctions . Many Personalized Services

Experience the Experts at Kelleher Auctions

Our Co-Chairmen are continually available to talk personally with you.



Among All Auction Houses... Why is Kelleher's The Collectors Choice? At Kelleher's You'll Enjoy Selling as Much as You Enjoyed Buying Your Collection

Selling will be a very rewarding experience ...especially when you come here.



J ow do you in fact get the best price? By knowing the value of your collection before selling it. Let one of our renowned owner professionals review your collection and honestly— without pressure—discuss the market value and how you can best achieve that. We work towards a common goal of getting you the most for your collection.



Laurence Gibson Co-Chairman

Co-Chairman

"Wishing you and yours, David, a wishing you alid yours, David, a meaningful and delightful Easter holiday. nearingui ano delignitui Easter nonday. Ny sincere manks for your handling of my wy sincere marks for your nandling of my stamp consignment as well as providing stamp consignment as were as providing expert and trusted support for my estate expert and musicul support or my estate needs. Your customer service rating (on a needs. Your customer service rating (on a scale of 10) is a 151 have never been so scale of 10) is a 10: mave never user su well served by a philatelic professional (keep up the GREAT work on the maga-Keep up the GREAT work on the maga-zine, and please tell Maureen how much t zine, and please ten maureen now much appreciated her kind and helpful courtesy appreciateu nei kina ana nennar counco; when we spoke on the phone)." With warmest regards,

"I would like to tell you how happy I was with the buyer from your main office. He came to my home and spent a considerable amount of time going through my stamp collection. Not only did he buy it for a more than fair price, but it was double that some other buyers previously offered me. "Thanks for a pleasant experience. I would recommend your fine Company

to anyone who is thinking of selling or consigning their collection. Steven Gray New York

"In closing, I'd like to thank you, and your staff at Kelleher Auctions, for your professionalism and success in handling my father's collection. It Was a very difficult thing to do to give up the collection after so many years. But your organization has handled the process beautifully. Thank you so much, again!

Stephen E. Backhus Nevada



Daniel F. Kelleher Auctions

America's Oldest Philatelic Auction House • Established 1885 22 Shelter Rock Lane • Unit 53 • Danbury, CT 06810 Phone: 203.830.2500 • Toll Free 800-212-2830 Email: info@kelleherauctions.com PIS www.kelleherauctions.com



It can be FREE! Email us now, we'll tell you how!



Ken Gilbert received the AAPE Diamond Award for achieving ten Gold or Large Gold awards in a ten-year period.



The AAPE Ruby Award is earned by exhibitors who have won a total of 12 Gold or higher-level awards with two or more One Frame Exhibits, or six Gold level awards for six different OFEs at WSP or international shows.

until now. I was also able to present a Diamond Award to Ken Gilbert. He earned the award for achieving ten Gold or Large Gold awards in a ten-year period with his exhibit "Landpost "uber" Lehrte, An Example of the Rural Mail System in Germany 1933-1992."

In addition to the Diamond and Sapphire Awards, AAPE offers the Ruby Award to exhibitors who have won a total of 12 Gold or higher level awards with two or more One Frame Exhibits, or six Gold level awards for six different OFEs at WSP or international shows. The requirements for any of these awards must be fulfilled in a ten-year period. The AAPE board has now adjusted the qualifying period to twelve years if 2020 and 2021 are in the time frame used. This will help me in my quest for a Sapphire. I am sitting at thirteen and I had entered two new shows in 2020 that were canceled. I hope to be at fourteen by time you read this.

It will be a busy fall if all the scheduled shows take place. In addition to the normal fall shows, Philatelic Show and NAPEX rescheduled to the fall. As I write this, only SESCAL and NOJEX have had to cancel. Their October dates have already been filled by the resurrected Sandical under the new name San Diego Stamp Show. Mark Banchik has moved across the country and now lives in San Diego. Amazingly, he was able to quickly find a venue, dealers, exhibitors, a jury, and get a website up and going in record time. Going forward it will not be an October show, but will become an early winter show.



The Single Frame Grand Award plaque for CHICAGOPEX – AAPE will be a big part of this year's show. **2021 mp Expo** It will have far more single frame exhibits than a typical WSP show. In addition to the single frame Grand award, there will be two single frame Reserve Grand Awards. All three will qualify for the 2022 Single Frame Championship. The always fun AAPE Team Championship will be held and there will be plenty of seminars on a variety of topics. The show will be held at the Westin Chicago Northwest in Itasca, a very nice hotel with free

AAPE will be a big part of CHICAGOPEX in November. The show will be billed as

CHICAGOPEX 2021/AAPE AmeriStamp Expo.

🗙 giscougar@aol.com



parking. I hope to see many of you there.

PF Offers \$10 Grading Special



Scott #7 Graded 98 Scott #11 Graded 100J Scott #17 Graded 100J Scott #313 Graded 95

Many exhibitors own extremely fine and superb United States stamps which have received PF Certificates over the years, but have never had them graded. With the growing market for graded stamps, the PF is offering a limited time discount rate of \$10 for each stamp submitted for grading which the PF has previously certified as genuine at any time from 2006 to date. Even better, at the time of submission, you will be able to designate the minimum numerical grade you believe the stamp should receive. If it is awarded the requested grade, you will receive a replacement certificate with the original date and the grade on the certificate. In the event our expert staff determines your designated grade is too high, your stamp will be returned and it will not receive a graded certificate. At \$10 per stamp, be sure to take advantage of this limited time offer.

To maximize your savings and reduce the expense of mailing and handling, forward a submission of a number of your highest quality stamps together with their ungraded certificates. All you need do is mark the instruction box on the PF's submission form "Grading Special" and send the stamps with their certificates. You can down load a submission form on our website: www.philatelicfoundation.org.

So act now and get your highest quality stamps graded with replacement certificates for those with ungraded certificates issued by the PF from 2006 to date. For 75 years, the PF has issued the most reliable and authoritative certificates in all of philately. Now is the right time to enjoy peace of mind with graded PF Certificates for only a nominal cost. Any questions? Call our Executive Director, Larry Lyons or email, llyons@philatelicfounation.org.

COLLECT WITH CONFIDENCE — WITH A GRADED PF CERTIFICATE



The Philatelic Foundation 22 East 35th Street, 4th Floor New York, NY 10016

Phone: 212-221-6555

Web: www.philatelicfoundation.org



Allow Me to Introduce...

I started to title this edition of my column, "Allow Me to Introduce Myself," but then I remembered that Mike Ley's column had already done that. I also realized that you are probably more interested in my plans for *The Philatelic Exhibitor* than you are in my collecting pedigree.

It is an understatement to say that I am honored to be taking over as editor of *The Philatelic Exhibitor*. While each of the journals that I edit are of great importance to me, this new responsibility is especially momentous for several reasons.

First, the opportunity to follow in the footsteps of two of the most respected philatelic editors is both a privilege and a burden. I am grateful to Randy Neil for his support, encouragement and friendship! It is my hope that both Randy and John Hotchner will have ample reason to remain proud of this journal. I have a lot to learn both from these giants and from each of you. I will make mistakes and I expect you to *constructively* bring those issues to my attention.

The other aspect of this new role that holds great significance for me is the opportunity to bring together disciplines and experiences that span a lifetime. As an almost-novice philatelic exhibitor, I am learning that, while valuable, my experiences in museum exhibit design will have to be tempered with an entirely new set of rules. The take away for you? I like to learn, but I'm not afraid to test the boundaries.

So what can you expect moving forward?

My first objective in assuming this challenge is to maintain the high level of scholarship for which the journal is known. Parallel to that goal is my desire to take full advantage of the technology and resources available in the design, print and digital publishing arenas. *The Philatelic Exhibitor* is a tool with which we can recruit, educate and inspire new audiences and – *especially* – new exhibitors.

It is likely you have already noticed some changes in the journal. I am working to take the best of the philatelic exhibiting world and marry that with proven standards from the wider publishing segment. My second goal for *TPE* is to provide an ever-improving publication that encourages existing authors and columnists, delivers results for the advertisers, and provides a rich experience for every reader. Outcomes matter and I want to produce a journal that encourages and satisfies a thirst for exhibiting.

Finally, my aspiration is to make *TPE* an indispensable resource for the philatelic community. Of course, the journal is already one of the premier publications in the hobby, but my hope is to curate the right blend of content so as to instill a passion for exhibiting in every collector.



This November's sale is our last for 2021 – a memorable year for Sparks Auctions, our consignors, bidders and buyers. We know there will be something for everyone this Fall.

- A collection of South African stamps and postal history from an old estate
- The first part of a very interesting collection of early Canadian mint multiples
- A collection of Canadian foreign airmail destination covers from the WWII period
- Two very impressive collections of British West Indies one mint and one used
- The third installment of a comprehensive Canadian first day cover collection
- A superb quality and extensive mint collection of Canada and British Common-

wealth in

several lots

• Our usual great offerings of worldwide country, topical and thematic collections

Our sales are conducted in Canadian dollars, and our buyer's premium remains at an industry low of 17%.

We are looking forward to a healthier and safer 2022 with sales featuring *The Parker Family Collection of Classic Canada and BNA, The Burnside House Collection of the Falkland Islands* and *The Daniel Cantor Collection of Queen Victoria Leaf and Numeral Issues* among many other exciting consignments that arrive in our office weekly.





1770 Woodward Drive, Suite 101, Ottawa, Ontario, Canada K2C 0P8 Phone +1-613-567-3336 Fax +1-613-567-2972 email: consign@sparks-auctions.com

www.sparks-auctions.com

No, you don't need to tell me that I set some high goals. But if we don't aim high, how can we expect to exceed the accomplishments already achieved? I'm confident this determination resonates with you — I've seen the zeal demonstrated on your quest for gold, or large gold.

So I will need your help.

I need your reports, your articles and your ideas for features in the journal. I need you to share show information and schedules. And I need you to share *The Philatelic Exhibitor* with other philatelists who aren't yet members of AAPE. Research suggests that people are more likely to join (and become active with) organizations when someone encourages them to do so.

The Philatelic Exhibitor is dependent on member-submitted content in order to maintain high-quality and diverse articles. I encourage you to submit story ideas, working manuscripts and completed articles to be considered for publication. My goal is to maintain a balance between longer, multiple-part articles and short vignettes — both of which need compelling narrative and a strong thread centered around collecting, researching and exhibiting. All materials submitted are subject to peer review, comments and editing prior to acceptance for publication. Authors will see final proofs before their materials appear in print.

When preparing materials for print, there are several considerations that need your attention. The following guidelines have been assembled in order to aid in the preparation of articles. Please feel free to email article ideas and production questions to exhibitor@philatelicpress.com.

Writing for The Philatelic Exhibitor

• Please write your article in a conversational style and in first person. Remember that we have a diverse membership and not everyone is a specialist in the material you are presenting. Provide sufficient background information so that readers can follow your discussion.

• Remember that generic websites such as Wikipedia are not always reliable sources of factual information. When researching on line please use primary sources whenever possible.

• **Do not** format the text when sending electronic manuscripts. Use one font in regular, bold, and italic. No centering or columns. Please do not create multiple, individual text blocks within the document. Due to the demands of production, handwritten or hard copy manuscripts cannot be accepted.

• Always spell out an acronym the first time you use it; add the abbreviation in parentheses (even if you think everyone should know that PMG stands for postmaster general).

• You may send your article as an e-mail attachment. The preferred file format is Microsoft Word. If you do not have access to Microsoft Word, please contact me to discuss the software you intend to use.

• **Do not** insert scans or illustrations into your electronic text file. Each image should be submitted electronically as a separate file. Images should be named with their corresponding figure number. To indicate the

Your Special Invitation to join the fascinating world of Civil War philately

Membership in the Civil War Philatelic Society serves an important role in collecting, preserving, and sharing the history of our nation. Our ongoing purpose is to further the study of the stamps and postal history of the Civil War and we need you. For over 85 years, we have worked together as collectors and students dedicated to preserving the philatelic history of a crucial time in our nation's history, without the bias of politics or sectionalism. We hope you'll join us in this important work.

Write, email, or visit us online for a packet of information describing the work and the benefits of membership in the Civil War Philatelic Society. You can also join easily and securely online at www.civilwarphilatelicsociety.org.

> **Civil War Philatelic Society** Larry Baum, Membership Chair **316 West Calhoun Street** Sumter, SC 29150 brochure@civilwarphilatelicsociety.org



TELIC SOCIETY Established 1935 • Research, Education & Fellowship

www.CivilWarPhilatelicSociety.org

ideal position of the image within the text, please include text corresponding to the image file name. In this example, the author indicates that image 5 should be positioned relative to the break between two paragraphs:

"... lacks any reference to the Postal Bulletin. (Figure 5)

The rate information indicates that..."

• Please prepare a caption for each image used in your manuscript. You may also need to include a credit for the source of an image. For example, if you use an image obtained from the Smithsonian's National Postal Museum, credit should be given to the NPM. Do not credit yourself for images from your exhibit or collection.

• Due to spacing, pagination and other considerations, images may not always appear at your preferred location, but I make every effort to design layouts with a logical flow.

Images in TPE

Naturally, images are vital to the articles that appear in *The Philatelic Exhibitor*. Since we are participants in a hobby that rewards craftsmanship, condition and visual communications, I tend to be very stringent about image resolution and quality. Taking care to follow the instructions below will help ensure the quality and clarity of the photographs and scans that accompany your work.

• The minimum image resolution for print is 300 dots per inch (DPI) at the actual size to be printed. When scanning materials that are smaller than 3 inches by 3 inches, I prefer a resolution of 600 DPI. This higher resolution affords greater latitude in layout and scaling of images for detail. If you are scanning oversized exhibit pages, 200 dpi is generally sufficient.

• **Do not** apply sharpening or special effects filters to your images. While these adjustments may improve the on-screen appearance of an image, over-sharpening has a detrimental effect when the image is printed commercially. If image adjustment is needed, it will be handled during layout and production.

• Please scan images against a contrasting color, *not* a black or white background (see Figure 1). The contrasting color aides in the image processing that must be applied prior to printing.

• It is not necessary to straighten or align items when scanning. All images will be aligned during the production process. Additionally, the reproduction quality of materials with fine engraved lines is often enhanced by scanning the specimen at an angle.

• Do not crop images tightly to the subject. Leaving a minimum of 1/8 inch around the material being scanned makes processing the scan easier.

• Save scans and images as JPG, TIF or PNG files. The preferred format is JPG at high (10+) quality. Some software may refer to this as low compression.





Figure 1. The ideal image (top) is at least 300 DPI at print size, scanned against a contrasting color background with 1/8-inch or more space around the subject. Items being scanned do not need to be straight. The image on the bottom represents a scan that is more difficult to prepare for print and that may produce a lower quality image when printed.



June 9-12, 2022 Toronto, Canada

at the base of the CN Tower in the heart of Toronto's downtown entertainment district

World's first International One-Frame Stamp Championship Exhibition

- World's Largest Exhibition of One-Frame Exhibits
- 85 Worldwide Dealer Booths
- 400+ One-Frame Exhibits
- International Print and Digital Literature Competition
- Live Auction of Fred Fawn's Award-Winning Large Head Queen Collection
- Societies / Seminars / Social Gatherings
- Youth Activities
- Discover Toronto/Niagara Falls/ Canada

HOSTED BY:

rpsc.org



csdaonline.com





f-i-p.ch/



FEATURING

STAMP LAUNCH

POSTES CANADA

CANADA

VINCENT GRAVES GREENE

www.greenefoundation.ca

PHILATELIC RESEARCH FOUNDATION

GREGORY SHOULTS U.S. Commissioner of CAPEX 22 coilcollector@hotmail.com

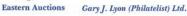
THANK YOU TO OUR PARTNER LEVEL SPONSORS





















www.capex22.org

• Images saved from websites are usually low resolution files. If your article requires such an image, please include the web address where the image was found.

Submitting Your Files

In many cases, your manuscript and supporting images can be emailed without trouble. However, if the files total more than 10MB in size, you may not be able to email them in a single message. You are welcome to send multiple emails, but please make sure you label the messages so that they are easily associated.

Please note, I cannot accept submissions that are only available in hard copy. I also cannot use photocopies of philatelic materials or exhibits for production purposes. You are welcome to submit such materials for review, provided that you can submit digital images and text for final production.



Manuscripts for TPE can be emailed, uploaded or mailed.

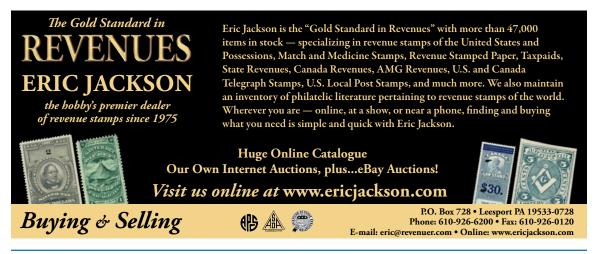
Conclusion

A set of large files can more easily be sent using a service like WeTransfer.com. This website allows you to freely send large files and get confirmation that the materials were received on my end.

If you prefer, you can also directly upload your files to my website at: https://philatelicpress.com/file-uploads/.

Finally, you have the option to mail your materials (on flash drive or disc) to me at: Martin Kent Miller, Editor, TPE, 1361 W. Wade Hampton Blvd, Suite F-102, Greer, SC 29650. Please do not mail your only copy of any materials.

The goal of these guidelines is to help you produce an article that reads well and that looks good in print. I encourage all members to consider submitting an article for publication. While the process can be demanding, the results are rewarding for both the author and the audience. If you have any questions about the process or the technical requirements, please feel free to contact me directly at exhibitor@philatelicpress.com.





Randy L. Neil Selected for 2021 Herdenberg Award

by John M. Hotchner

The Selection Committee, composed of the last three presidents of AAPE, announces Randy L. Neil as 2021 winner of the Herdenberg Award for Service to the AAPE. The award is named for Ralph and Bette Herdenberg, who helped to establish AAPE and served in several workerbee positions to promote our early record of success.



Randy L. Neil , 2021 recipient of the Herdenberg Award for Service to the AAPE.

One might reasonably ask why Randy has not received the Herdenberg Award before this as he is the one who came up with the idea for AAPE, proposed it to me, and then made certain that it would be an attractive, meaningful, and effective organization when it was announced to exhibitors, judges, and show administrators in 1986. He then served as AAPE's first president for four years, during which time he inspired our group of founding members, served as our public face to encourage membership and to encourage getting involved in exhibiting, and making certain that we had a solid financial base. It is not too much to say that AAPE revolutionized exhibiting. When formed, exhibiting in the USA was in crisis. Administration of

exhibitions ran the gamut from professional to haphazard. The "science" of exhibiting was itself in transition from hand lettering to the computer age. And judging was inconsistent and the subject of constant complaining. AAPE under Randy's leadership and guidance encouraged not only open discussion and identification of problem areas, but the identification of new ideas and methods for addressing these problems.

Since then, he has been an advisor to subsequent presidents, a frequent contributor to our journal, and is the namesake of our annual award for the best article in TPE each year.

But this award also recognizes Randy's service as editor of our quarterly, *The Philatelic Exhibitor*, for the last ten years. In that role, he added to the prestige the journal had achieved by converting it to color, streamlining the production aspects, recruiting new authors with new points of view for the magazine, and continuing to write for *TPE* with both short and longer articles emphasizing the creative aspects of exhibiting.

It is truly said that an organization's most important benefit is its publication, which in our case makes the editor one of the most important spark plugs toward keeping the organization relevant to its members' interests. Randy has done that for ten years, a feat accomplished by few editors, and has clearly left *TPE* better than he found it when he took over the job. We are pleased to recognize his tireless work.

4th George Brett Cup Competition

by Mark Schwartz

After a two-year hiatus due to the pandemic, the Rocky Mountain Stamp Show (RMSS) will again host the annual competition among the country's best 20th century exhibits in Aurora, Colorado. This is the fourth year that the American Association of Philatelic Exhibitors (AAPE) has sponsored the George Brett Cup at this Denver-area show. The show is scheduled for May 27-29, 2022. This will be the show's first year in their new venue, the Arapahoe County Fairgrounds Event Center at 25690 E. Quincy Ave in Aurora, Colorado.

We expect that more than 70 exhibitors will be invited to showcase their exhibits, which have garnered 93+ points and a Large Gold medal in WSP competition during the past five years of WSP competition. Invitations will start being sent out in November. We expect that details will be posted soon on the RMSS website at www.rockymountainstampshow.com

In the three years the RMSS has hosted the George Brett Cup, the winners have been:

- Nick Lombardi for "The 1903 Two Cent Washington Shield Issue;"
- Steve McGill for "Britain's Marvelous

Machins 1967-2017;" and,

• Santiago Cruz for "Colombia - The 1917 Perkins Issue."


The prize for the winner continues to be a 10 inch cut glass Waterford crystal bowl.

Correction of Production Error

An advertisement for Sparks Auctions (www. sparks-auctions.com) was run on page 20 of the third quarter 2021 issue of *The Philatelic Exhibitor*. During the production of the magazine, an incorrect version of the digital art was placed and used for printing. We apologize for the production error in running this low resolution art. This is a production mistake and does not reflect on the high quality of the materials submitted by Sparks Auctions.

Submission of Society News

News involving the American Association of Philatelic Exhibitors, AAPE members and related organizations should be email to exhibitor@philatelicpress.com -or- mailed to: Editor, TPE, 1361 W. Wade Hampton Blvd, Suite F-102, Greer, SC 29650-1146. Unless otherwise noted, submission of any materials implies permission to print the information.



AAPEs of the Month

In recognition of their contributions to the success of the AAPE, *The Philatelic Exhibitor*, and philatelic exhibiting, thanks, and a round of applause to the following people:

July 2021: Pat Walker, for her long-running and very useful Q&A column in *The Philatelic Exhibitor*.

August 2021: the Minneapolis Stamp Expo Committee, which took a chance and committed to a show with exhibits in July, and became the first in-person WSP show in 16 months; and the WESTPEX Committee, which optimistically in locked-down California, rescheduled to July 30-August 1, and pulled off a really good show.

September 2021: Mark Banchik, who has resuscitated the dormant SANDICAL, renamed it San Diego Stamp Show, and is taking the Oct. 8-10 dates that opened up because SESCAL had to cancel.

The Youth Report by Vesma Grinfelds

Meet Jared Gazin

At the AAPE Board of Directors meeting held at GASS, it was decided that the AAPE Youth Championship would be held with exhibits displayed in the frames at the Show. The event will not be held in a virtual format. This will be a wonderful opportunity for the qualifiers to be able to attend in person to enjoy the experience and the honor of having qualified for this prestigious event.

The combined 2020 and 2021 AAPE Youth Champion of Champions will be held the Great American Stamp Show in Sacramento, California August 25-28, 2022. Qualifying will continue as more shows take place. To date, there are six qualifiers with more expected soon. Exhibits continue to qualify as a combination of traditional, postal history and thematic presentations.

This issue I introduce, Jared Gazin from California, as the most recent qualifier. His exhibit at WESTPEX is titled: "Exploring French Architecture Through Stamps." I posed a few questions to Jared and our interview gives us the following information about this young exhibitor:

What are your general interests?

Jared: I live with my mother and sister and I enjoy spending time with my friends and listening to music. I also participate in Boy Scouts.

Where are you in school and what are your favorite subjects?

Jared: I will be a sophomore at Tigard High School this fall. My favorite class thus far has been Engineering & Design.

How did you come to choose your exhibiting subject?



Jared: I choose French Architecture because after reading the book *The Count of Monte Cristo*" by Alexandre Dumas, I was intrigued by Château d'If and how it was built. I also have a desire to travel to France and, since COVID, what better way to travel than through stamps.

Do you have a mentor?

Jared: Yes! Phil Kumler via Boy Scouts.

In what way did he help?

Jared: Phil sparked my interest through the [Boy Scout's] Stamp Collecting Merit Badge.

How did you gain more information about your subject?

Jared: By using Google and through my mentor.

What are your philatelic goals?

Jared: My hope is to continue to travel through stamps.

Youth exhibitor Jared Gazin prepares to hit the California "slopes."



The Fly



Hey, I'm Still Here!

The Fly just returned from an exhausting, non-stop, but thoroughly enjoyable three days at the ASP National Stamp Show in Rosemont, Illinois. It was a real GASS! I flew more than a thousand miles throughout the show – watching and listening. Oh, what I saw and heard!



First the good part. The show was well attended, the venue nice, there were many dealers, lots of interaction, a huge number of exhibits, and a vast array of educational programs. What's not to like? The Fly is unable to comment on the APS banquet - I have been forever banned for persistent buzzing.

Some grumbling. As always, the Fly listened and heard two common concerns: 1) no first responder list posted (this should be automatic at all shows), and 2) no place to check luggage at the convention

center on Sunday for those not staying at a nearby hotel. However, the positives of the GASS far exceeded the concerns.

A Golden Fly Swatter goes to the APS show staff, but especially to those staff members responsible for the exhibits, some of which were mailed to Bellefonte, transported to Rosemont, put up, taken down, and mailed back – a huge job. Thank you!

That's enough GASS. The Fly is an avid reader – actively reading a large collection of philatelic literature every month. Doing that reveals some trends and annoyances.

A Trend – Looking over last month's collection of philatelic literature sources reveals a profound observation – we love giving out awards to fellow philatelists! One month of philatelic journal review produced the names of 20 different awards! That is just in one month! Yes - we are award junkies! Now, before you decide to try to squash this bug, please hear me out. Giving awards to highly deserving individuals is lofty and correct to do. However, a large number or increasingly large number of awards reduces the importance of previous awards. Caution to the wise is insistent.

An Annoyance – Another observation and Fly Swat (my favorite part). After reading a large variety of philatelic literature – there is just too much written on revenues, confederate postal history and birth certificates! Hey, editors – enough already. I know I am stepping on toes here, but remember the Fly is not a heavy weight, and really does not amount to much. However, I am also anonymous (ha, ha). Thank goodness, or demise would surely be at my door.

Now, mother always taught me that when complaining about something, to always come up with a suggestion. Well, here it is editors. It seems to this bug, there is a need for more basic information, especially for new and up-and-coming exhibitors. For example, have someone write about the difference in pre-cancels, photo essays, and FDC cachets, and about terms like "philatelic," "philatelic importance," "white space," "disturbed gum,"




and "paraquet," to name just a few. I read a lot about QR codes, but still do not understand them. In other words, we need more basic information for novice exhibitors.

Once last buzz for experienced exhibitors, and especially those at the Large Gold level. It seems to this infamous insect that there is an obligation beyond being concerned about your own exhibiting – it's called "pay back." Your expertise is needed as a mentor to a novice exhibitor, for contributing an article to a philatelic journal, or becoming an apprentice judge. As my mother said a thousand times – "don't be so selfish." Hey, look at me. I give back every month here, but much about what you don't want, correct? I love it!

My, how time flies. It is so much fun flying under the radar. Just remember, you never know when the Fly may be within listening and sight distance.

Yours truly, The Fly!

Editor's Note: It is my understanding that the Fly is always open to your thoughtful input – whether swats or something sweet from the honey jar. What have you witnessed or done lately that would be useful? Write to: The Fly c/o TPE, 1361 W. Wade Hampton Blvd, Suite F-102, Greer, SC 29650-1146 -or- email to: exhibitor@philatelicpress.com.



CREATING THE PHILATELIC EXHIBIT SYNOPSIS

A new book by Grand Award winning exhibitor Andrew McFarlane packed with full color examples of synopses, along with tips & tricks providing a master class in creating the all-important part of a philatelic exhibit.

ExhibitSynopsis.com Awarded Large Vermeil Medal — G.A.S.S. 2021

Questions & Answers by Patricia Stilwell Walker



Exhibiting Restored Covers

Question: This first question is courtesy of AAPE member Eliot Idoff. Is there a consensus about restoration of covers? Do judges minus points for restoration?

I am working on an exhibit of [US] 19th century county and postmaster named cancels. These are simply the county or postmaster's name added to a postmark. The cover that prompted my question is a 3ϕ green stationery envelope from 1870-71 (Scott #U163); it has a sharp cancel, but is torn into the indicia. It has a certificate that states the cancel is an EDU, and also that the cover is an EDU for the Scott #U163!

Answer: There isn't a black and white answer to your question, but the following comments may be helpful in your particular situation.

1. If your exhibit focus/subject is postal markings you may *not* under any circumstances enhance the markings in any way - filling in, completing or otherwise strengthening the marking. This gets tricky if the marking is struck so that it is only partially on the cover or on a stamp (no cover) and you want to show the complete mark. Even if you state clearly that the "illustrated" part is just that - an illustration - some judges get upset. Others are fine with the technique.

2. If you have a cover professionally restored, the only requirement is that the text accompanying the item states clearly (even in a very small font), "cover restored." This lets you do things as minor as cleaning stains to major repairs like having paper added. Figures 1a and 1b are the before restoration and after restoration of a Jaipur cover. The images are courtesy of Dan Walker. You will notice that the discoloration from the paste used to attach the stamps has not been changed as this is typical of all covers in this time period.

3. Typically, judges "scan" your pages assessing overall condition. Unfortunately for the exhibitor, it only takes a few "ugly ducklings" to give the overall impression that the condition shouldn't be rated highly – condition points total 10. To put this in perspective, that might mean 6-7 points instead of 8-9 points. If your restorations have been done with skill, then they likely won't be noticed particularly and it's highly likely to help your condition score rather than hurt it.

4. When encountering an "ugly duckling," my reaction is to mentally ask, "Why has the exhibitor chosen to put this in, rather than something else?" An EDU for the marking would qualify as a good reason; the EDU for the Scott #U163 would not as that's not the point of the exhibit.





Figure 1a. 1905 Jaipur cover with paper missing on left and ragged right edges – before restoration. (Image courtesy of Dan Walker)



Figure 1b. 1905 Jaipur cover after restoration. (Image courtesy of Dan Walker)

5. Since your item has been certified, presumably with a photo, you need to keep very good records of its before and after state. You may need to have it re-certified after restoration to be safe.

Expanding on the Scope of this Question/Answer

In my experience, it is all too easy to make a poor impression on condition with a small number of problem pieces, magnifying the overall impact out of proportion to the overall exhibit. Therefore this following advice consists of tips to minimize the ability of individual pieces to "snag" the attention of the judges as they scan your exhibit pages.

Question 2: Is that ugly piece really important to the story of your exhibit? Think long and hard before you say yes! I don't care if it's a favorite piece for some reason. Do you really need it? If not, take it out. Here's an example from my ancient past (circa 1988). When my Irish postal history exhibit was first organized it was by type of marking – hence the earliest town name marking I could show was important. This is Figure 2a – the marking is in red but faint, and I also illustrated it – it dates to 1699. Judges strongly advised that I take it out; not only was the marking in poor condition, so was the cover. Only when a few other early town markings were obtained and a much better Waterford (Figure 2b) was eventually acquired dating to 1705, did I feel comfortable removing the 1699 one. Should I have done this sooner? Undoubtedly. Did the difference of 1699 and 1705 matter more than the quality of the marking? Probably not.

Answer 1: So yes, the ugly piece makes an important story point. It's an earliest known use! It's the only known item on an important route! It's a crash cover, it's supposed to be ugly! Typically judges, when scanning for poor condition, will stop where their eye is "snagged" and will read your text (a novel idea, I know). All of the above reasons are perfectly acceptable for having the item in your exhibit.

Answer 2: If your covers have "holes," fill them in. This is a problem that often plagues early folded letters when the seal tears the back flap and the exhibit requires showing the cover folded out. When the cover is mounted on a white or even cream colored exhibit page that hole shows prominently. I used to back my cover with a mounting paper that more closely matched the cover in question, until I learned a much better technique from Tony Dewey. He recommends scanning a clean section of your cover and using it as the backing paper.

What about a cover that has two stamps rarely seen on cover and a terrific story to tell about the back *and* there's a hole in one stamp? Figure 3a is a Jammu and Kashmir cover which is the only known registered cover sent by the Maharajah of Jammu and Kashmir. It was sent to India with his signature on the front and his seals closing the back flaps (Figure 3b). Since this will be included in a traditional exhibit, showing the cover with the "holey" stamp is inadvisable to say the least. After professional restoration, as shown in Figure 3c, showing the cover becomes possible. The cover description will say "left stamp repaired at bottom." You can see that the stamp used to make the repair has slightly different toning. The cover image is courtesy of Dan Walker with repairs done by Jasmine Smith. Jasmine can be contacted through her gallery website at thepage-smithpostal.wixsite.com/info

Answer 3: If your items are dirty – clean them! A non-abrasive art gum eraser does wonders getting rid of dirt, especially in fold creases. Also erase dealer's prices or dates – just be sure not to erase penciled markings that are docketing. Besides not erasing "docketing," it's important not to erase expertiser's signatures; these are most often found near stamps on covers of European origin.

Answer 4: From Liz Hisey. When constructing a Display exhibit where you have (hopefully) a wider variety of items to choose from to tell your story, avoid too much "contrast" in the condition among items on individual pages. That is, she recommends not choosing the newest perfect

WATERFORD

Figure 2a. 1699 cover from Waterford Ireland to London. Black and white image emphasizes dirt and staining. WATERFORD town stamp weak and incomplete. Earliest known date. The inset is the author's illustration.

Jo Fro F on Own 0 20 041 4 voli . 6m 8

Figure 2b. 1705 Waterford to Dublin – not the earliest date, but a far more spectacular hand stamp marking.

Digistaro Clowden Gogues -

Figure 3a. Registered letter to India sent by the Maharajah of Jammu and Kashmir. Note his signature at bottom left. This image is before restoration. (Image courtesy of Dan Walker)



Degistaro - Clowden Goghe 100.0

Figure 3b. Back of Jammu and Kashmir registered letter shown in Figure 3a. Note the personal seals of the Maharajah.

Figure 3c. Jammu and Kashmir registered letter after restoration to close in hole in the left stamp.

stamps to mix with older philatelic items. Liz also cautions against using that wonderful, exciting, especially vivid piece that you absolutely love if it takes over not only the page but your whole frame. This last piece of advice pertains to presentation more than condition and it's something you won't realize until you look at your exhibit mounted in the frames!

Do you have a question?

The Philatelic Exhibitor needs your questions. The Question & Answer column is a great avenue for exploring specific exhibiting challenges. Send your questions directly to Pat at psw789@comcast.net, or you can forward them to: Editor, The Philatelic Exhibitor, 1361 W. Wade Hampton Blvd., Suite F-102, Greer, SC 29650-1146.



Our Unique Newsletter

Oⁿ Friday, October 29 we will publish the last issue of our full-color quarterly newsletter. It will be a double issue serving as Nos. 99 & 100 simultaneously. Anyone can freely view this last is-



sue on our HOME PAGE! As ever, it will feature special offers from our vast inventory. We thank our wonderful customers for supporting the 100 editions of this unique publication since 1997.

Drop us an email JC message and let us send you our BI-WEEKLY EMAIL NEWSLETTER full of lots of special items at great prices.





The 2016 edition of the *Manual of Philatelic Judging and Exhibiting (MPJE7)*, with its October 2019 revisions, allows exhibitors an unprecedented freedom in the selection and presentation of their material, and in the creation of their exhibits. In fact, if one was to press some of our more experienced judges to comment, they might say that there are effectively few or no 'rules' now in exhibiting. Instead, they would suggest there are only 'guidelines' that have evolved (and are continuing to evolve) through the best practices in exhibiting and of which any exhibitor should be cognizant. As the *Manual* says "exhibiting is always evolving, and creativity should be rewarded with acceptance."

In this most recent edition, many types of exhibits have been slotted into the General Class, instead of the previous practice, aligning to FIP standards, of having many different classes, like Traditional, Postal History, Aerophilately, and the like. Each of these classes might have had their own rules for exhibiting and judging, to which exhibitors were expected to subscribe in forming their exhibits. Now, the exhibitor is no longer now expected to declare to which pigeon hole the exhibit most conforms; instead, one need only enter their exhibit in the General Class category and trust it will be fairly and equally evaluated among the other General Class entries in the exhibition.

Yet there remains a discrepancy within the presumptions for thematic exhibits, as such exhibits are still supposed to more closely align with the expectations that have evolved worldwide for thematic exhibits. The FIP regulations for the evaluation of thematic exhibits (SREV 2000) specifically disallows the inclusion of "inappropriate material" in thematic exhibits. Such material includes "private vignettes" (advertising labels and other Cinderellas), "picture postcards," "administrative markings" (e.g., certain rubber stamp cachets, or sending or receiving markings, not applied for postal purposes), and "private decorations" (e.g., illustrated mail and corner cards).

Put another way, "a traditional or conventional thematic exhibit can only use material from the Traditional, Postal History, Postal Stationery, Revenue, and Maximaphily General Class exhibit types." (*MPJE7*, p.14)

Yet the MPJE7 also says, immediately following, "an exhibit organized thematically may use material from all General Class exhibit types." In other words, should the exhibitor clearly state the exhibit is "organized thematically," and not a "thematic exhibit," the FIP's "inappropriate material" can indeed be included.

Robert R. Henak, the American Topical Association's former Exhibits and Judges Chair, has written in *Topical Time:*

SAIN & NOURRISSANT

A thematic exhibit, however, is a more conventional type of exhibit. These exhibits have been around a while and the exhibiting world, accordingly, has developed certain standard conventions that judges will expect from those choosing this format when exhibiting on the national level. One should note that those conventions were developed at a time when exhibiting based on the subject of the philatelic material was deemed less "legitimate" than more traditionally philatelic and postal history exhibits. As a result, the expected standards are quite restrictive to enhance the difficulty of thematic exhibits to counter their perceived – at the time – frivolousness. ("Philatelic Exhibiting 101: Thematic Exhibiting" by Robert R. Henak)

As a postal history exhibitor, I have nevertheless in the past tried my hand at thematic exhibiting, and with reasonably good success both at TOPEX 96 in Dallas (gold) and Hafnia 01 in Denmark (small silver). I have read, and re-read many times, van den Bold's classic *Handbook of Thematic Philately* (1994) in learning to form thematic exhibits, taking all the rules and expectations of thematic exhibiting to heart.

Letting the original exhibit lie fallow now for the past 20 years, but while continuing to add material of interest on occasion, it was now time to reacquaint myself with the material. This included determining its potential for expansion and exhibit in light of any possible developments in thematic rules and guidelines. Immediately, I noticed that I had accumulated a lot of "inappropriate material," including illustrated mail, corner cards, Cinderella stamps, and picture postcards. I began to suspect I could use such material within the allowances an exhibit, *thematically organized*, would permit.

I was also intrigued by what also may be possible in the "new" area, Experimental Exhibits (*MOPJ5* had earlier called them "Special Studies"). This allows for "these exhibits [to] use items from two or more types," and implied, to me at least, items from "several" types could be used in the exhibit.

In the spirit of exhibit freedom implicit in the new *MPJE7*, it seemed that a thematically-organized experimental exhibit would be quite acceptable. This, of course, assumes that the exhibitor proceeds with items that were either issued by sovereign postal systems, or were otherwise produced privately with the intention the items would go through the mail.

I can think of a few ways that adding material from other areas within the General Class might strengthen a thematic exhibit. As examples:

- Advertising and event covers (e.g., illustrated mail) could be included in further development of one's theme. This might add to the evaluation of the challenge factor due to their often-greater difficulty of acquisition, as much illustrated mail is now at least a century old. Additionally, they may illustrate a point for which no philatelic material may be available. I tend to give them equal weight as per any other philatelic element, so perhaps a few can be included on any page, especially oversized pages. They certainly give the collector more latitude in page layout and thematic development, and can serve to break up the monotony of the more basic philatelic elements otherwise included.
- **Picture postcards** could similarly enhance the exhibit's development and, as they are larger than most philatelic items, could emphasize a detail not obvious in a philatelic item. Additionally, earlier postcards from the 'Golden Age' lend a patina of age to otherwise more modern philatelic elements which tend to dominate in traditional thematic exhibits. Care, however, must be taken so that the picture postcards do not overwhelm an otherwise *philatelic* exhibit, and should perhaps not be used except as supplemental material. In other words, too many postcards per page should be discouraged, unless the exhibit seems to be a deltiology exhibit, supplemented with philatelic elements. Furthermore, attention must also be given to demonstrate one's deltiological knowledge (not always an easy task) in order to meet some of the expectations that apply to picture post exhibiting.

• Poster (Cinderella) Stamps and Advertising Labels

Again, why not? Not only are General Class poster stamp exhibits infrequently encountered at stamp shows, poster stamps themselves were in vogue around a hundred years ago. Even so, they were produced in quantities far less than what may have been produced in postage stamp printings. Many poster stamps predate the rush by postal agencies to issue topically-themed stamps, and sometimes predate the plethora of French community production and souvenir philatelic material so often included in thematic exhibits to increase one's rarity scores.

Difficulty of acquisition comes into play here. So also does philatelic knowledge when one can, in fact, indicate a reason for their release or tie them to a corporate entity producing a particular good or service. As they were often issued for advertising or charity purposes, their incorporation into thematic exhibits can only add to an exhibit's development. Besides, they are often attractive and well-produced.

• Administrative Markings

Certain non-postal sending or receiving markings may well carry thematic content germane to one's exhibit so could conceivably be included as well. I think of business, government, or military internal processing markings (e.g., mail room and orderly room markings) in this regard.



So, what would such a "hybrid" (I prefer this term over "experimental") exhibit look like? Would it appear as a Frankenstein monster with mongrelized parts sourced from the other exhibit types, or could it spring to life in its own right as yet another way to validly exhibit one's material competitively?

I illustrate this article with four pages from a recently-composed tenframe (80 double-sized pages) exhibit of mine, "Fishing the North Atlantic." As my synopsis states, "the purpose of the exhibit is to tell the story of fishing from its prehistoric beginnings through to the modern commercial fishing industries of today's North Atlantic fishing nations." Ambitious yes, but imagine the sort of postal material one could include!



Figure 1 shows a page that includes an illustrated corner card in addition to a normal range of acceptable philatelic elements as used to develop the topic of 'schooners' on the page. Should it be there? Maybe not, but could it be there? Yes, I think so. Not only does it add to the visual appeal of the page, but it adds an additional element in the development of the topic.

Figure 2 shows a page that includes a picture postcard in addition to its range of more acceptable philatelic elements. That postcard is used to supplement the small philatelic study (of the three dies of the French stamp depicting the harbor at la Rochelle) immediately above.

Figure 3 includes a cover with an illustration of a lobster, a postcard, and a Cinderella, similarly all depicting a lobster. They were added to increase the variety of the items on the page.

The page in Figure 4 is composed almost entirely of "inappropriate items." In this example: a British postal wrapper with privately added printed illustrations (framed by me with a red matting to indicate rarity), Figure 1.



Figure 3.

three illustrated corner cards, and a Cinderella. All these items are included in an attempt to cover the idea of "freshness" in the marketing of the fish catch.

In the development of thematically-developed exhibits, our selection of material is critical. Whether one thinks that such "inappropriate items" add or detract from the stories we are attempting to tell may be debatable.



But, I suspect many of us would decide such items seem appropriate within the greater telling, if used prudently.

And, despite all the largesse given by the *MOPJE7* in being allowed to show this exhibit as an "experimental" or thematically-organized exhibit, I cannot help but wonder why it could not also be considered a Thematic exhibit. That is, if only the thematic rules could change enough to allow the incorporation of such "inappropriate material."

Perhaps it is time to reconsider thematic expectations in light of what collectors may desire to include in their thematic exhibits. Realigning current thematic guidelines toward a greater acceptance of postally-related material would foster a spirit of greater inclusiveness within this segment of exhibiting.

Food for thought?

PRIVATE TREATY PLACEMENT AUCTION REPRESENTATION COLLECTION BUILDING and ESTATE APPRAISAL

New Collections Available

We have a number of important collections available for collectors and exhibitors interested in finding new and challenging philatelic areas to explore. Contact us for details. FRASER'S Colin G. Fraser • Pamela Kayfetz Fraser P.O. Box 335 • Woodstock, NY 12498 Tel: (845) 679-0684 • Fax: (845) 679-0685 Email: frasersstamps@cs.com



This winter I'm putting a shoulder into first day cover (FDC) exhibiting with an expectation that COVID-19 might keep me home more than I would like. I want to work on a few FDC collections I have. These are collections of stamps I particularly remember from my youth collecting. I've picked up first day of issue items and examples of postal usage in hopes of building exhibits someday. Generally, these are stamps from the 1970s and for some I don't have all the archival items as I can't find them to purchase. That doesn't give me the right foundation on which to build a high medal level exhibit, but along the way I can work to improve my exhibiting.

At the Great American Stamp Show, Tony Dewey won the Americover Multi-Frame Grand and Large Gold award for his exhibit, "The 3¢ Connecticut Tercentenary Issue of 1935 and its First Days." That accomplishment gave me an idea. To get myself ready for taking my exhibiting to the next level, I sent Tony an email asking him to discuss a few things he has done to elevate his exhibit.

Tony graciously replied, mentioning just how pleased he was to have won the competition. He explained that his Connecticut Tercentenary exhibit had its first showing in 2012. Tony has been improving this first day cover exhibit for nearly a decade! I knew I had asked the right guy.

He went on to described how he studied winning exhibits and made notes of everything the best exhibits included. When he compared his notes to his exhibit, he discovered things that his work lacked. He studied how the best exhibitors presented exhibits and what styles and features they employed. We have excellence in our FDC exhibitor ranks, with highest level awards won by Andrew McFarland and Charles O'Brien, among others. Tony suggested that we can all study these fine exhibits — both at shows to get the "real feel" on the floor and page-by-page where exhibits are listed on the AAPE website. Here's a hint, take along a small notebook to shows and make a few notes — take some photos, too. However, it's one thing to study, it is another to go back to our own exhibits and employ those best practices. This exercise sometimes requires changes that ripple through each page.



I've been particularly interested in one specific as-

pect of FDC exhibits, although it also applies to traditional exhibit formats. With FDC exhibits, the actual chronology of the stamp issuance and use are conspicuously important. What specifically happened and when? For example, I see precancels and perfins shown by "production" of the stamps before the first day covers. I'll venture to say those precancels and perfins happened after the ink was dry on those first day cancels. Does it matter? Of course it does; we are trying to show knowledge wherever we can.

Here is another area that needs attention. The uses shown at the end of the first day cover exhibit. We all love great destinations, but consider an explanation of the rates needed to get there. And what about repetition? If the same rate applies to airmail to Europe, is it duplication to show the same rate to Europe with five covers: France, Germany, Switzerland, etc.? How do we "get away with" showing these covers that appear to be duplicating?

One possible solution is to point out examples of close-to-thebeginning or ending-point of the rate being shown. If there are any stamp freaks or oddities on those covers, point those out, too. First day cover exhibits set themselves apart when their issue allows for some amazing examples *and* the exhibitor has found them and put them in the frames for us to admire.

Returning to Tony's comments, I learned that he has worked on FDC exhibits from a range of time periods. With everything from the 1930s through 1980s, Tony has gathered up gold awards even with modern material. For each project, Tony creates the exhibits with the EEF in mind, addressing each section to the best of his ability — and available materials.

In a recent example, he was working on several "traditional" FDC exhibits. This type of FDC exhibit starts like a traditional exhibit with a study of the stamps: proposal for stamp, design, essays, proofs, production, EFOs. He managed to acquire some great proofs and essays for the Connecticut Tercentenary, but none for his more modern, 1986 Connecticut postal card (Scott #UX109). In that case, he obtained a USPS press release, a publicity photo, and a card signed by the designer. Tony also found a nifty example with a color shift on the

Figure 2. Get a good notebook and make notes on the exhibits at each show you can attend.

Figure 3. Modern material can propose challenges for exhibitors looking for proofs, essays and other critical elements.



Settling of Connecticut, 1636

card. The production freak provided an opportunity to write a brief article, which was published in *The EFO Collector*. This postal card was printed in four colors on a two-color press using two passes. The color shift provided information about which two colors were printed together, a fact not available from the USPS notices, nor reported in the philatelic press - original research!



Figure 4. Tony's original research was initially published in the September/ October 2020 issue of First Days. Original research was also key for the Connecticut Tercentenary exhibit. With the discovery of an 1856 booklet, Tony verified that while William Dodd was the artist for the cachet, he died in 1914 and thus could not have been the cachet maker. Along with Peter LaPlaca, a fellow Scott #772 collector, he pieced together information that led to the discover that W.C. Phillips & Co. was the actual sponsor of the covers. A detailed article was published in *First Days* about that research and conclusion.

For FDC exhibits, it's a big boost to show the original art for cachets. This is not easy for most cachets, but a few examples of original art are available. This is especially true for cachets from the latter half of the 20th century. Materials are available owing to the sale of the archives of cachetmakers ArtCraft and Artmaster. Henry Gitner acquired most of those archives. For modern stamps, it is almost mandatory to include the artwork and the press plates for these major cachetmakers.

Many of our exhibits take years of collecting to create. With that in mind, lately I've been listing what might possibly exist. What archival, preproduction and EFO materials can I reasonably hope to acquire? I'm also making similar lists for the cachets and then especially for the uses I would need to show. These are not philatelic items you can dial up and make appear. The work helps prepare for searches and for deciding if an exhibit is ready to work up. In some cases, I'll eventually decide that it should sit on the shelf for a while longer while the fun of finding things continues. Since I have five FDCs that I'm seeking, collecting and sorting, it helps to decide which is my first to exhibit. It also helps to organize the items and add notes regarding where each time item might go.

My final suggestion for growing a FDC exhibit is maybe the most difficult — put your pride on the shelf. I like working up an exhibit while I am still collecting. In the process, I more accurately find the holes. At three or four frames of material, an exhibit can still have a beginning, middle and end. It can tell your story, incompletely. Those collections that are "short" can be shorter exhibits, entered into regional shows, like the Rockford, Illinois 2-3-4 frame competition or the BALPEX 2-3 frame competition. Don't get your hopes up for big medals, though. What you might find, instead, is that a collector friend now knows what you are hunting and might lead you to items to expand your holdings.

We love this hobby and we enjoy it all the more when we exhibit. Hopefully, this article gives you a welcome nudge to work on your exhibits, it might be a long winter ahead!

Figure 1. Postcard of a book and postcard shop, circa 1907. Published by John B. Varick Co., Manchester, N.H. (1858-present). Varick owned a large hardware store that also sold uncoventional items, including jewelry, sporting goods and postcards.

I have been exhibiting picture postcards (PPC) since 2015. In those years, I have seen the quality of picture postcard exhibits improve dramatically. I have also seen increased acceptance of this type of exhibit by judges, although there is still a way to go.

MAN'S BOOK STORE MANCHESTE

Exhibitin

Bower,

I am attracted to postcard exhibiting because this type of exhibit is, by its very nature, thematic. For me, half the enjoyment is in telling the non-philatelic story. It's what attracted me to thematics when I first encountered Phil Stager's bamboo exhibit years ago at FLOREX. Thematic exhibits (plus display and postcard exhibits treated thematically) are real crowd pleasers. We need more of that if we want exhibiting to thrive.

> Why are picture postcards an important part of philately? To get the answer, travel back to 1907. From July 1, 1907 to June 30, 1908, Americans sent 667 million postcards. That amounts to seven postcards for every man, woman and child in the country. In that period, collecting picture postcards was more popular than collecting stamps.

Pictu

by **Dawn R. Hamman**

The popularity of picture postcards in the so-called "Golden Era" gives us an important window on the pastimes, culture and values of Americans, many of whom were first generation in the US. Their choice of subject matter and the messages they wrote of everyday thoughts and activities give us a glimpse of life at the turn of the century. By 1918, people had telephones, and the volume of postcards mailed declined. Today, you will have a hard time finding a postcard in a store, although 804,000 people in 209 countries participate in the Postcrossing postcard exchange. There are numerous challenges in undertaking a picture postcard exhibit. Foremost is that the prospective exhibitor pretty much must go it alone. There are no manuals and few classes. There are numerous books to assist in identifying period and printing methods, but nothing much specific to postcard exhibiting. The prospective exhibitor can, and should, study the work of others and seek their counsel. Throughout my years of exhibiting, I have often consulted Liz Hisey and Phil Stager, who have worked in this area far longer than I have.

A person beginning to collect with the intent to exhibit learns the most from studying lots of postcards—thousands of postcards. In this way, she comes to recognize types of cards and printers. Much of this information is undocumented. While this presents a challenge, it is also a reason that exhibitors have an opportunity for original research. I have an exhibit featuring French postcards created with 1907-era Photoshop — literal cut-and-paste. These postcards show babies in heads of cabbage (Figure 2). These whimsical cards rarely list a publisher. Some research on the card shown revealed that the publisher was I. Lapina, Paris. It is a hand-colored colotype with divided back, identifying it as 1907 or a bit later.



Figure 2. This French postcard was produced using literal cut-and-paste to position babies in the heads of cabbages.

American postcards are better documented, but there is still much to be discovered. Big publishers like Detroit Publishing Co. (1880s-1936) numbered their cards, making it easy to date them. Many others did not. Cards were mostly printed in Germany prior to World War I, adding to the challenge. It is necessary for the exhibitor hoping for a good medal level to be able to identify printing methods, which were varied in the early period.

Since the majority of picture postcard exhibits are thematic, there is some challenge in telling the non-philatelic story using only postcards (i.e., no variety of philatelic items). When I prepare an exhibit, I add to the challenge by limiting it to a narrow timeframe. I enjoy the period from 1898-1901 (Private Mailing cards) to 1901-1907 (Undivided Back) to the early years of the Golden Age, 1907-1918, when the divided back allowed for a message, thereby dramatically increasing the volume of cards sent.

Another way a smart exhibitor can show scarcity is to include real photo postcards (RPPC) in an exhibit. Many photos were taken and published by professionals, but only a small number


list a publisher. More scarce are RPPC taken by amateurs. My exhibit on the Panama Pacific International Exposition, a spectacular world's fair in San Francisco in 1915, includes 24 amateur RPPC, which were most certainly one-of-a-kind. The Kodak 2A folding camera (Figure 3) could be purchased in 1910 for \$7. The negatives were postcard sized, and images could be printed right onto postcards. There is some guess work involved in determining whether a RPPC is professional or amateur, but streaks of light, blurred focus and angled prints are a telling factor.

Condition is another issue that comes up in evaluating PPC exhibits. Were the cards expensive collector's items meant to be stored in an album, or were they inexpensive (bought for one cent) cards to send to Aunt Harriet in Omaha? An exhibitor may have a hard time finding mint condition cards for popular tourist locations and events, as these were purchased to be mailed. Small town views, produced for local use, are harder to find, as are postcards for less popular holidays, such as Thanksgiving.



Figure 3. In 1910, the Kodak 2A Folding Autographic Brownie camera could be purchased for \$7, but early real picture postcards from amateurs are still scarce.

Take a look at Bill Schultz's exhibit, "Dining Cars – Epicurean Pleasure on the Rails" (Figure 4). It is impressive as it contains most of the known postcard images on this topic. It took many years to collect the cards for this exhibit, which includes interior views at a





Pre-Postcards - Stereographic cards were popular. The Keystone View Company published over 20,000 views by 1905.

time that photography was in its infancy. The exhibit also reflects on the struggles of the rich and the working class, showing the powerful social message to be gleaned from postcards of the early era. The title page is shown. It contains a stereographic card; in recent years collateral materials (tickets, photos, etc.) are permitted when they substantially add to the story.

Another example of a challenging topic is Phil Stager's exhibit on the Great Lakes passenger steamship *Eastland* (Figure 5). He traces the life of the ship from her first voyage in 1903, to her capsizing in 1915. Obviously, this exhibit contains very early examples of postcards on a topic that had limited appeal for collectors. In this period, by far the majority of postcards were sent by women and children to other women and children.

Figure 4. Bill Schultz's exhibit, "Dining Cars – Epicurian Pleasure on Rails," contains most of the known postcards on the topic.




Figure 5. "Eastland" by Phil Stager traces the life of a specific ship and contains postcards on a topic that had limited appeal for collectors. During the Eastland's service, most postcards were sent by women and children.




Figure 6. The first page of Barry Stagg's picture postcard exhibit on parachuting. The first page conveys information on the plan, scope and purpose of the exhibit.

Barry Stagg, president of the British Thematic Association, has created both a thematic exhibit and a PPC exhibit on parachuting (Figure 6). This is the first page; note how the text conveys information on the plan, scope and purpose of the exhibit. This is done a bit differently than most US exhibits. PPC exhibits are more

popular in England than in the US.

Another example of an exhibit featuring early cards is new and has not yet been exhibited. Shown in Figure 7, "A Day at Ocean Beach – San Francisco, circa 1905" depicts popular tourist attractions, all of which are gone, except the beach. Some of







Figure 7. "A Day at Ocean Beach – San Francisco, circa 1905" includes both common cards and real photo postcards, some of which were taken by amateurs. Scarce items in the exhibit are indicated with a seal image (inset, right).



the cards are common. I have added to the exhibit's importance by including real photo postcards, particularly those taken by amateurs. The photo processing in this period was subject to deterioration, making cards in good condition a good find. The seal image marks scarce items with that convention explained on the title page. The exhibit includes postcards showing seals on the rocks at the beach.

A fun way to achieve rarity in a PPC exhibit is to include cards made of leather, wood or fabric, as well as accordion foldouts and other novelties. For my exhibit, "He Built a Business Empire With Ostrich Feathers" (Figure 8), I even found a card with real ostrich feathers attached that has

survived over 100 years. This exhibit tells the story of a man who hired a ship to import ostriches from South Africa in order to raise them for feathers to sell to adorn women's hats, a fashion craze in the early 20th century.



POSTCROSSING

In Dawn's article, she mentions "Postcrossing." Postcrossing.com began as a website to encourage the worldwide exchange of postcards and has grown into something much bigger. Today, Postcrossing is a platform to find penpals, trade postcards, send a postcard to a stranger, and more. Its simplicity is another perk of the website. You make an account, give a little information about what you like and collect, request to send postcards, and then you receive postcards!

The volume of people who use Postcrossing is astounding, numbering over 804,000 members from 209 countries. Postcrossing is a great way to see more of the world, even if we can't physically go there right now. Culture, stamps, sights, and recipes are just some of you'll see when you are a part of the Postcrossing community. The postcard possibilities are endless with Postcrossing! Who knows, maybe you'll end up *in* an exhibit one day.

— Chloe M. Nodine



Although some first day cover (FDC) exhibits earn large gold awards, few make it to the Grand or Reserve Grand level. Major hurdles to achieve these highest awards include:

- 1) Being able to obtain sufficient preproduction material (like die proofs, photo essays, and cachet artwork).
- 2) Locating a suitable number, variety and interesting commercial uses.
- 3) Displaying rare first day cachets.

For me, the last hurdle is the most difficult. Cachet rarity should be considered part of judging the exhibit for rarity. Highlighting a FDC with text explaining why the cover is significant does not get the job done without a suitable quantifiable benchmark notation. Therefore, many judges are at a lost to distinguish cachets, and therefore are challenged to evaluate rarity for them.

The Rarity Disadvantage for FDC Exhibiting

Rarity counts 20% of an exhibit evaluation. The *APS Manual of Philatelic Judging and Exhibiting* defines "rarity" as "related to the number existing." Therefore, preferred terms for describing rarity include "earliest known use (EKU)" or "one of *x* known." Of course, for FDCs, the EKU is the first day cancellation date, so this is not a factor in rarity. The exception is the tiny few unofficial "favor covers" made possible by a friendly postal worker who was willing to predate a cover.

The rarity factor – "one of x known," also does not apply for FDCs as the production numbers for cachets are generally unknown. One obvious exception is Linto cachets, typically produced in quantities of 10-40 and marked as such on the back of each cover (Figure 1). Even though



Figure 1. Backstamp of a Linto cachet recording production numbers.

the number of coveted Dorothy Knapp cachets for each issue produced is unknown, they sell at a high premium. Why? Because they are attractive and because of supply and demand, not because they are necessarily "rare." They are, in fact, "available." There are more rarely seen cachets from other respected, but lesser-known, cachet designers like Hines, McIntyre, Maul, Swartz and Volker, to name a few. However, some judges will not be familiar with all of these names, and therefore will not be impressed enough to raise a rarity score.

Questions

This discussion raises two questions:

- **Question 1.** What criteria are most FDC exhibitors using to communicate which first day cachets are extraordinary?
- Answer 1. With this dilemma, one avenue for FDC exhibitors is to highlight the FDC by putting a colored border around it or by using matting. However, the reason for highlighting needs explanation in the synopsis and title page where one can say "rare" is a factor for highlighting. However, saying "rare" is not acceptable unless one is prepared to explain why a first day cachet is "rare" above the cover in the exhibit, and only using the traditional here-to-for acceptable rarity terms.
- **Question 2.** What are most judges using to assess the rarity of first day cachets the dominant component of an FDC exhibit?
- Answer 2. After multiple years of exhibiting FDCs, I observe if a judge is not a FDC exhibitor, judging the FDC section for rarity usually comes down to looking for a Knapp FDC (if the exhibit has one). Rarer cachets, even if matted, may not get its proper appreciation without the word "rare," due to no census, and heavy consensus on the appropriate terms for "rare." This, of course is not the judges' fault, as it is the burden of the exhibitor to point these out. Judging rarity applies to judging the entire exhibit, not just the FDC section, although that section must be at least 60% of the exhibit.

A Solution?

One alternative to this dilemma is to describe the extraordinary or even rare cachets as "scarce." Why? 1) FDC exhibitors are good at gauging the difficulty in acquiring a coveted FDC cachet, and 2) FDC dealers are good at gauging supply and demand, and at setting prices accordingly.

The challenge is how to translate the market availability for cachets in such a way that judges know what they are viewing. How does an exhibitor distinguish between mostly common cachets and the ones that are difficult to obtain because they are "scarce" or maybe even "rare." This raises another issue. A recent editorial in *The American Stamp Collector & Dealer*² advises against using the term "scarce" in stamp exhibits, because "scarce" simply means there may be more people seeking an item than there are specimens to be found. This demand is reflected in the price.

The rarity/scarcity distinction is a fair caution for traditional exhibits, but is not sufficient for FDC exhibits. Based on lack of a denominator (production number), using the term "scarce" in place of "rare" may be the acceptable exception for FDC exhibiting. Another alternative is to use "difficulty-in-acquisition" as a surrogate for first day cachet rarity. This seems proper as the judging manual also states that "...rarity is an expression of difficulty of acquisition."

The Iwo Jima Cachet Project

Several years ago, a group of Iwo Jima FDC enthusiasts launched a project under the umbrella of the American First Day Cover Society (online at www.afdcs.org) to identify all known issue-specific and of-the-period FDC cachets for the 3-cent Iwo Jima stamp of 1945. These cachets are the crème-de-la-crème of FDC exhibiting. An Issue-Specific Iwo Jima FDC Cachet is defined (subject to change by our group with more input) as: a cachet using the words "Iwo Jima" or showing the flag raised over Mt. Surabachi and fashioned before or within one year ("of the period") of the first day issue date. Thus, "add-on" and general cachets do not apply, nor do most patriotic FDCs.

The initial purpose of the project was to help collectors and exhibitors of this issue know what is available. We are close to achieving that goal. However, a second purpose evolved – to help collectors, exhibitors, and judges know the relative difficulty in obtaining the cachets listed. Difficulty is being assigned (by consensus of the task force members – seven collectors and a FDC dealer) for each cachet as D1 (easiest to obtain) to D5 (most difficult to obtain). The examples for this issue are shown on the following pages.

Of course, these difficulty-in-acquisition ratings are subjective and only as accurate as the expertise of the task force. However, these ratings provide guidance to FDC exhibitors and judges where previously there was none. With its publication, the list can be used for collecting and acquisition purposes and to provide a foundation for exhibitors. This foundation enables FDC exhibitors to include synopsis statements like the example below:

"Each first day cachet in this exhibit is rated for difficulty of acquisition (D1 = easy to obtain through D5 = most difficult to obtain). Only the most difficult to find cachets (D5s) are highlighted."

Naturally, the exhibitor would need to cite this article in the synopsis bibliography.

Conclusion

Currently, there is no meaningful way for FDC exhibitors to communicate the rarity of a FDC cachet using traditional expressions of rarity. This challenge is due to lack of production records which could provide the necessary denominator. With rarity accounting for 20% of the available points for an exhibit, FDC exhibitors are at a disadvantage without suitable conventions for communicating cachet rarity. Using a "difficulty-of-acquisition" grading as a surrogate for first day cachet rarity may make it easier for both exhibitors and judges.



Cachet by Ken Boll Classification: D1




Cachet by Hobby Life Classification: D2



Cachet by Winifred Grandy (in brown) Classification: D3

44 • The Philatelic Exhibitor | Fourth Quarter, 2021



Cachet by Dorothy Knapp Classification: D4



Cachet by Frank Cole (color version) Classification: D5

Feedback Requested

The task force hopes to conclude its work this year. However, input from both exhibitors and judges is need. Is this system a good idea? What challenges do you foresee? How can it be improved? Please send your comments and observations to wnkelly@earthlink.net.

We look forward to hearing from you!

References

1. APS Committee for National Exhibitions and Judges, *APS Manual of Philatelic Judging and Exhibiting*, 7th edition.

2. Schultz, B. and Schwartz, M., "Rarity and Difficulty." *The American Stamp Collector & Dealer*. March 2020.



Secretary's Report



Membership - August 31, 2021

US MEMBERSHIP		FOREIGN MEMBERSHIP	
Regular Members	452	Regular Members	100
Life Members	151	Life Members	15

TOTAL MEMBERSHIP

TDOITID

Welcome to new members – June 23, 2021 to August 31, 2021

- Robert J. Anderson, Columbia, SC
- J. Russell Bowman, Colorado Springs, CO
- Gerald P. Brobst, Hinckley, OH
- Richard Barry Feddema, Wayne, NJ
- Mark Kellner, Mesquite, NV
- Danny Meng, Cypress, TX
- Martin Kent Miller, Greer, SC
- John A. Rdzak, Orland Park, IL
- Harold D. Rosenbeim, Fargo, ND

As always, please advise immediately of any address change. It's the only way to ensure uninterrupted receipt of *The Philatelic Exhibitor*. Your magazine will not be forwarded by the post office because of our bulk mailing permit. Just send me an email and we will keep you current.

More and more AAPE communicates with members by e-mail. When AAPE was founded we never asked applicants for their email address. Now we do. AAPE does not share or sell member email addresses. They are only for internal use.

If your name is the list to the right, we have no valid e-mail address for you. Either we have nothing at all or what we have is no longer valid. Unfortunately, people do change e-mail addresses but fail to notify us. Please send me your current e-mail address to stay up to date.

> Respectfully submitted, *Kenneth R. Nilsestuen* AAPE Secretary ☎ knilsestuen@gmail.com

Email updates are needed for the following members:

Ahmad bin Eisa Alserkal James A Anderson Mark A. Baker Alan R. Barasch Mario C. Barbiere **John Bizal** John S. Blakemore Kenneth W. Blevins Carl Bogatiuk Ronald C. Brodesser Charles Bromser Harriet W. Brown Ronald A. Burns John P. Campbell Don Chenevert, Jr Cheong-Too Choi Judyth K. Cole Basil L Copeland Shirley Damon Sharon/Alexander Durtka Roberto C. Eaton Craig Eggleston Hilton Ellison Richard Barry Feddema Ingeburg L. Fisher Nicholas Follansbee Alfredo Frohlich Ian C. Gibson-Smith Bob Grosch Shirley A. Heinzel Mark Isaacs Abdulla M.T. Khoory Mike Komiensky Edwin G. Kroft Edward Jr. Kroll Richard F. Larkin APC Larry Kobelt Keith Maatman K. H. Magee

Richard Malmgren Kent B. Marshall Robert G. Metcalf Roland Nordberg Arthur Olney Stephen H. Olson Carol Peluso Norman Pence Scott Pendleton Felix L Perez-Folch, Jr Larry Pettinger Francis Pogue Ada M. Prill James R. Pullin Robert Rentsch Ron Rhodes Gordon Richardson Steven Ripley Gerald L. Robbins **Burlyn Rogers** Frederick W. Rogers Mohammad Kamal Safdar William Sandrik Carl Sasaki Cynthia Scott Travis Searls Dr. Michael R. Senta Eric Shepherd Ronald Smith David A. Stark Jean Jacques Tillard John R Tollan Civia Tuteur Russell Whitmore William Williges Charles A. Wood Jack Yao Alfonso G Zulueta, Jr

718

The CANEJ Report by Elizabeth Hisey

It was great to see so many of you in Chicago at the Great American Stamp Show. As collectors entered the show on Thursday morning when the doors opened, we would see so many happy faces. I overheard one gentleman say, "Isn't this great, a stamp show!" Indeed, it was a great show with so many exhibits, presentations and first day ceremonies in which to take part. A big thank you to all of the efforts of the APS staff and the army of volunteers.

The CANEJ committee met, as did others, for the first time in many months. As there had been very few shows, we did not have as many committee updates to report. Fortunately, at GASS, we had a member of the Education committee gave a presentation on exhibiting. We will be thinking of other seminars/workshops that can be presented at future shows.

Most shows have had to take a bye year, due to venue situations or state recommendations forcing the cancellation of their planned WSP show. However, in better news, many shows that could not take place earlier in the year are happening in the next few months. There will be a lot of shows for you to attend, all over the country. Those shows that took a bye we hope will be back on schedule in 2022, although some date modifications are to be expected.

Our judging corps has suffered, and we are down to 76 philatelic judges and 21 literature judges. A number of our judges are simply no longer able to withstand the rigor of travel and judging at our WSP shows. Some of our emeritus judges, however, are able to enjoy judging virtual shows. We currently have 8 apprentices, but we need more. If you are interested in becoming a judge, philatelic or literature, please contact me. In a few specialty areas of judging we are actively recruiting judges to fill voids.

The committee discussed the future of virtual shows. With more physical shows coming back, we think that virtual shows will take a back seat for now. But going forward, as we have found during the shutdown, Zoom meetings allowed for members of various societies and clubs to take part from all over the world. We hope and expect the various specialty societies representing specific collecting interests might look to hosting their own virtual shows. These may be conducted by either uploading current static exhibits or experimenting with purely virtual content. The potential for virtual shows is vast, and as this happens, CANEJ will further discuss the judging requirements for these shows.

The committee also approved revisions to the *Literature Judging Manual*. The following was also approved – "The dividing line for the open show and articles is 8,000 words. Monographs (like what might be in the Congress Book) would be in open shows if over 8,000 words. A requirement of the articles show is that entries be submitted electronically because of remote judging."

CANEJ also approved that there would be a Champion of Champions for the best articles. Qualifiers could come from those articles deemed "Best Of" in the various society journals or the Grand winners at the SNSE and SES-CAL shows for a calendar year.

I look forward to seeing many of you at the various shows this autumn.

Liz Hisey CANEJ Chairman



Advertising

Index of Advertisers

Andrew McFarlane	
Atlantic Protective Pouches	
Auktionshaus Christoph Gärtner	
CAPEX '22	
Civil War Philatelic Society	
Daniel F. Kelleher Auctions	5
Delcampe.net	Inside Back Cover
Eric Jackson	

Fraser's	
H. R. Harmer	Inside Front Cover
James Lee	
The Philatelic Foundation	7
Robert A. Siegel Auction Galleries	Back Cover
Sparks Auctions	9
Weisz Stamps & Covers	

Advertising with The Philatelic Exhibitor

The Philatelic Exhibitor is the best buy in philatelic advertising. The journal reaches the most serious philatelists — those who exhibit their collections. Exhibitors are dedicated collectors who are both competitive and discriminating — they are the most vigorous, active purchasers of high-end stamps and postal history in the hobby. *The Philatelic Exhibitor*, the quarterly journal of the American Association of Philatelic Exhibitors, is passionately read by AAPE members around the world. There is no better path to reach a market of serious collectors who are actively acquiring rare and unique philatelic materials. Contact Rick Gibson (smokeynav@comcast.net), AAPE advertising manager, to reserve your space today.

Ad Size	Dimensions (inches)	Once	Four consecutive
Inside Front Cover	6 x 9	\$450	\$400/issue
Inside Back Cover	6 x 9	\$425	\$390/issue
Back Cover	7 x 10 + 1/4" bleed	\$425	\$390/issue
Center Spread	13 x 9	N/A	\$600/issue
Full Page	6 x 9	\$310	\$275/issue
Half Page	6 x 4-1/8	\$165	\$150/issue
Third Page	6 x 2-3/8	\$90	\$75/issue
Eighth Page	2-3/4 x 2	\$60	\$50/issue

Advertising Rates & Specifications

Advertising art should be submitted as PDF files in the dimensions listed. All images placed within the PDF file must be at a resolution of at least 300 DPI. For contract positions, the same ad will be picked up for each issue unless new art is received by the advertising art due date deadline. Please contact Rick Gibson (smokeynav@ comcast.net) for contracts and more information.

Production Schedule

Issue Date	Articles & Columns Due	Advertising Order Due	Advertising Art Due	Production Closed
First Quarter 2022	November 22, 2021	November 22, 2021	December 3, 2021	December 10, 2021
Second Quarter 2022	February 21, 2022	February 21, 2022	March 4, 2022	March 11, 2022
Third Quarter 2022	May 23, 2022	May 23, 2022	June 3, 2022	June 10, 2022
Fourth Quarter 2022	August 22, 2022	August 22, 2022	September 2, 2022	September 9, 2022

Forever **stamped** on your memory!



 90 million items for sale
More than 1 million active users per month
20 years of experience
Register for free

Join us to give a new dimension to your collection!




The collector's marketplace


Gold Medal and Grand Prix Winners have **ONE NAME** in common



Kapiloff



Honolulu Advertiser




Islander

Special Mail Routes American Civil War

SOUTHE LETTER UNPAID.





AUCTION GALLERIES, INC.

siegelauctions.com

Siegel offers unparalleled expertise, a worldwide client base, financial reliability, intelligent marketing, and the best internet resources and search tools.

